

WWW.MEDITATIONASTRO.COM

1. ASTROLOGER (FALIT ASTROLOGY COURSE)



Jyotish Vidya Visharad is one such scientific course of astrology. By studying which you can get wealth and fame by predicting any horoscope according to the classical method according to an expert astrologer. Under this course, you are taught the explanation of formulas related to astrology with the help of standard facts.

First lesson – what is astrology? Origin and importance of astrology, utility of astrology, differences of astrology and introduction to sky, introduction to planets, what are Rahu and Ketu? What are some basic facts, Nakshatra and Rashi introduction, Tithi Paksha wise, Yoga, Panchang introduction, Janam Kundli in relation to the solar world? Importance of birth chart, types of birth chart, knowing birth sign, introduction to zodiac signs, method of making birth chart, forms of birth chart, making moon chart and its importance, house introduction, planet responsible for 12 houses in horoscope, which planet belongs to whom Is it the founder? Planets are the fixed factors of things, dominance of planets over internal and external parts of the body, organ division of zodiac signs, mutual forces of planets, zodiac signs owned by planets.

High Nichadi Gyan Chakra of planets, setting of planets, position of planets, time to show effects, elements of planets and related diseases, strength of planets, friendship of planets, benefic and inauspicious planets, retrograde planets, vision of planets, jaggery of planets Nature, directions, seasons and

colors of planets, dosha abduction of planets, ten states of planets and their results.

Second Lesson – Different results of planets from Aries to Pisces. Different results of each planets being located in twelve houses. Birth Nakshatra Phal (fruit of 27 Nakshatras), birth sign and birth ascendant, high zodiac sign, original triangle zodiac sign, own area, friend's area, enemy's area, low zodiac, planetary result, Bhavesh related rules, Bhava according to the special position of the planet Fruit, the result of the position of emotions in different emotions.

Third Lesson – To know the future from the birth chart, study of the horoscopes of Aries ascendant and 12 ascendants separately in detail.

Fourth Lesson – Basic principles of Kundli Predictions, Female Horoscope Predictions, Mahadasha and Antardasha cycle, results of Antardashas in Mahadashas of planets, method of knowing future results, list of guiding books, special appendix.

Received degree - Jyotish Vidya Visharad

Study period - 4 months. For other detailed information related to fee, Use the consultation link at the end of the information. |

Educational Qualification – Up to Intermediate Level. Special – This course is available in Hindi and Gujarati language.

2. ORACLE SHRI (HIGHER COURSE IN FALIT ASTROLOGY)



Under the Daivagya Shree course, there is an explanation of the esoteric elements of astrology. This much can be said regarding its importance. That in Falit Astrology, the oracle Shri Karshwar is like a diamond gem in a gold ring. Similarly, this course confirms the seriousness and authenticity of the fruitful astrology. This course is very important for a learned astrologer to make predictions through conscious consciousness. Under this course, you are taught the following basic facts related to Falit astrology.

first lesson -Principles of Indian astrology, Human life and astrology, External personality, Mystery of Indian astrology, Question thoughts, Thoughts of the patient being unwell, Knowledge of the duration of the patient's disease according to constellation, Early death disease, Thief knowledge, Question according to lagna, class wise, Constellation-wise and knowledge of stolen objects, migrant question thoughts, child related question thoughts, profit-loss question thoughts, debate or lawsuit question thoughts, food related question thoughts, marriage and life related thoughts, fist question thoughts Keralite Thoughts on questions according to astrology, Time limit for work accomplishment, Thoughts of brightness, Divine brightness, Divine brightness, Human brightness, Demonic brightness, Demonic brightness, Guna, Dharma and its identity, The brightness of famous people, Relation of zodiac planets with brightness of a person and Its use in prediction, what is fate? Descriptions of its origin, which planets govern one's own actions and the actions of children? Its criticism and addendum.

Second Lesson - How does luck mature? There are so many types of luck. How do mistakes happen in astrology as a result of not understanding the direction of destiny?

Anishta yoga, interpretation of astrologers' own horoscopes, special and esoteric ideas of telling results, how and when to tell results and what is its theoretical side, some solid and important experiences of planetary yogas, some important experiences of results, some important results of results And highly experiential rules, horoscopes as some exceptions, what is the first means of enjoyment of fate? What is the second means of enjoying fortune? When is a horoscope considered cursed? Hereditary results in horoscopes, 18 rules of Parashar's most important results, Transit, results and Ashtaka Varga (in detail), some specific rules of Dasha results, duration of special effects of planets, Ashtasutra, life decision, short life yoga, Middle Age Yoga, Age Considerations from Jaimini's Opinion, Rule of Clear Age Means, Age Considerations from Planetary Yogas, Specific Rule of Planets for Age Growth and Appendix.

Received title – Davagya Shree, study period – 2 months

Tuition Fee – Rs.4000/- Mere | Apart from this, no other fee is payable. (Use the consultation link at the end of the information) Educational Qualification- Knowledge of Jyotish Vidya Visharad or its equivalent level is essential. Special – This course is available in Hindi and Gujarati language.

3. ASTROLOGER PRAGYACHARYA (POST GRADUATE LEVEL COURSE IN FRUITFUL ASTROLOGY)



This post graduate course is very useful at the professional level for the study of all aspects of astrology. This course has proved to be very useful for the proper knowledge of astrology. Under which the courses related to all the departments of astrology have been adjusted. The principles of astrological prediction, prevention of planetary defects, solution of Vastu Shastra, palm line, fruitful knowledge of scriptures, practical knowledge of Tantra Shastra, etc. have been managed in such a way that the person can be given full satisfaction through astrological science. | In this way, study has been presented by dividing this Acharya level course into six parts –

First lesson (fruitful astrology) –Main sutras of Astrology, Sutras of results propounded by Ramanujacharya and Parashar, Main sutras of horoscope of female Jatak, Sutras of knowledge about results of Nakshatras, Mystery of results of Shadvargas, Tithi wise, Nakshatras and Yog Panchang rule of results, scientificity of Mahadasha And the derived principles, the realized formulas of meshadi marriages, the formulas of specific yogas, the array of daily use.

Second Lesson (Question Ideas) - The rule of making predictions through questions, the native's benefits and losses on asking questions, travel, auspiciousness, victory-defeat, enemy's disease, theft, rain, marriage, children, pregnancy, mental, questions etc. Formula to get predictions for other miscellaneous questions. Question Thoughts from Kerala Astrology |

Third Lesson (Removal of planetary defects) –Worship method of nine planets, method of worshiping planets according to the Ascendant, method of planetary peace by Tantric method, method of determining gems for peace of defects of inauspicious planets, life prestige of gems and the complete method of wearing them, introduction of negative results of planets, Remedies for the peace of malefic planets according to Bhava, remedies to remove planetary defects according to Lal Kitab.

Fourth Lesson (Vastu Shastra)-The natural basis of Vastu Shastra and its basic principles, Satva-Rajas-Tamas powers, Introduction to invisible vital forces, Explanation of Panch Mahabhuta, Surya Siddhanta, Sutras for the construction of happiness-giving buildings, Direction results, Outline of internal construction and necessary instructions, Vastu Right of Astrology, Negative aspects of Modern Vastu Shastra Theory, Types of Vastu Dosh, Mitigation of Inauspicious and Negative Energy, Agnihotra, Removal of Vastu Dosh without breaking, Vastu Vedha, Deviation from main directions, Effect of Vastu, Obstructed Vastu , How to avoid political crises? Diseases caused by Vastu defects, modern remedies for Vastu defects, 101 principles of Vastu for a happy life.

Fifth lesson (hand line) –Hand test, healthy hands, important formulas of planets and fingers, important results of different lines, predictions of signs like big triangle, quadrangle etc., accidents, indicator lines, ancient Indian palmistry, prediction by gestures of the person, palmistry Right of astrology, time knowledge from lines, fruit of other influential lines.

Sixth lesson (experimental knowledge of Tantrashastra)-Forms of Tantra Sadhana, main things to consider, tools used in Tantric Kriya, Pran Pratishtha and Shodashopchar worship method, method of writing and using Yantra, complete method of use of various Yantras – such as Kanakdhara, Debt Destroyer and Marital Sukh Karak Yantra, Navagraha Yantra , Bridegroom Yantra, Son Prapti Yantra, Vandhya Dosha Nivriti Yantra, Female and Male Vashikaran Yantra, Ghost Obstacle Removal Yantra, Sarv Rog Nashak Yantra, Land Gain Yantra, Ishta Siddhi Yantra, Sarvakarya Siddhi Yantra, Balarishta Nivaran Yantra and Fear Nashak Yantra Detailed Description |

Received degree - Jyotish Pragyacharya study tomorrow - 6 months

Education fee - 5500 / - only | Apart from this, no other fee is payable. (Use the consultation link at the end of the information) Educational Qualification –Jyotish Vidya Visharad level or its equivalent knowledge.

4. ASTROLOGY ORNAMENTS (COURSE BASED ON MUHURTA ASTROLOGY AND RITUALS)



Under the Jyotish Alankar course, auspicious thoughts, dream thoughts, travel thoughts, natural outbreaks and study of weather related thoughts have been given in detail. Which is an important part of astrology? Without which it is impossible to take any kind of astrological decision. No work of Hindu rituals is possible without Muhurta. The detailed discussion has been done by dividing the appropriate subjects into two lessons. The main points of which are as follows –

First lesson – Principles of Indian Astrology, Secrets of Indian Astrology, Predictions related to Meteorology, Muhurta Vichar, Anna Prashan, Karnavedha Muhurta, Akshararambh Muhurta, Vidya Aarambh Muhurta, Vivah Muhurta, Vadhu Pravesh Muhurta, Dwiragman Muhurta, Yatra Muhurta, Vaar Shool and Nakshatra Shool, Chandravas Vichar, Yogini Chakra, Guhrambh Muhurt, Taurus, Vastu Chakra, house door idea, forbidden period in Guhrambh, Grihayu Pind Sadhan, new house entrance, old house entrance, shop auspicious time, big business auspicious time, Choghadiya auspicious time , Different types of natural occurrences and their views and results, fast recession thoughts by constellations and planets, dream study and addendum.

Second Lesson – Astrological Rituals, Shodash Sanskar, Upanayan eligible side and date, Vaar Lagna etc thoughts, Dosh Karak Yoga in Upanayan, Prohibited period in Upanayan, Absolutely prohibited Nakshatra, Selection of a girl child, Rule of marriage in a clan, which relations, N marriage should be done. Whom not to marry, 12 types of sons, worship in Shaligram, adoption of a son, special rules of marriage and Shradh, rules of donation of land and house, rules and regulations of different festivals, Shradh prohibition in solar eclipse, Nandi Shradh, Gayatri chanting Rule of Marriage, Marriage Vicharadhyay, Shakun Vicharadhyay and Special Appendix.

Received Degree - Astrology Alankar, Study Period - 2 Months Education Fee - Rs.4500/- Only | Apart from this, no other fee is payable. Use the consultation link at the end of the information |

Educational Qualification – Jyotish Vidya Visharad or equivalent knowledge is essential

5. ASTROLOGY SHIROMANI (POST GRADUATE LEVEL COURSE IN FRUITFUL ASTROLOGY)



This is a postgraduate course in Horology. Under which the study has been presented to the students through the Shadvargiya Kundli Siddhanta to know the deep secrets of the birth horoscope Faladesh. The main objective of this course is the all-round knowledge of Falit Shastra. Due to which the faith of astrological knowledge is strengthened in the public mind, the light

of the astrologer's fame spreads everywhere. The study has been presented by dividing this course into four parts -

First lesson - The main principles of fruitful astrology, the fruitful formulas created by Ramanujacharya and Parashar. Explanation, explanation of the five principles of the great teacher of practical results, Shri Satyacharya and their detailed analysis in detail, the formula of knowledge derived from constellations and its explanation.


Second Lesson – Shadbal secrets and their introduction, Sthana Bal, Digbal, Kaal Bal, each of the planets in sequence and their theoretical analysis and their interpretation with the example of horoscopes. Third Lesson – What is Yoga, its importance in the result, how Yogas are determined. What is the place of Mahadasha and Antardasha in the result statement of Jatak? The scientificity of Mahadasha and its fruitful theory, transit fruit theory, transit results of each planet according to house.

Fourth Lesson – Introduction of Shadvarga Kundliyo and their significance in the statement of results, Shadvarga Rahasya, Explanation of the esoteric secrets of Shadvarga in the result statement of Jatak, Results of Balabal of Dwadash lagna, Hora introduction, Results of planets located in Sun and Moon Hora, Dreshkan introduction, Lagna Results of planets located in twelve zodiac signs and nine planets, introduction and table of Dwadashansh Trishansh, results of planets located in them, coordination of results of Shadvarga, its interpretation by various examples, nature of events in the life of Jatak and subtle interpretation of Samayadi |

Received title - Jyotish Shiromani. Study period – 4 months.

Tuition fee – Rs.4500/- Mere | Apart from this, no other fee is payable. (Use the consultation link at the end of the information) Educational Qualification – Knowledge of Jyotish Vidya Visharad level or its equivalent is essential.

6. ASTROLOGY DHANWANTARI (COURSE OF ASTROLOGY MEDICAL SCIENCE) MEDICAL ASTROLOGY



The disorders that arise in our body and mind, due to which we get any kind of sorrow, are called diseases. Various planetary positions have an integral relation with the physical and mental activities of a living being. The basis of which is our Sanchit, Prarabdha and Kriyamaan Karma. Under the Jyotish Dhanvantari course, the knowledge of diagnosis and treatment of diseases through astrology has been made available. It has been divided into four lessons and its study has been presented.

First lesson - Introduction to the main principles of astrology in the light of physical disease, means of knowing the effect of planets on human life, planets causing diseases, astrology and theory of karma, astrology and Ayurveda, introduction to human anatomy, functioning of body organs through pictures Reasons for the origin of disease, introduction of zodiac signs and houses in the context of disease thought by planets, effect of planets on external and internal organs, authority of constellations in the context of disease thought, diseases according to body organ department, introduction of disease symptoms and Karak Planet |

Second Lesson – Major theory of diagnosis in astrology, classification of diseases, spontaneous diseases, idea of physical diseases born due to sight, different types of diseases and their astrological diagnosis, planetary relationships, diseases of the head, diseases of the throat, diseases of the chest, diseases of the eyes Astrological reasons for various diseases like nose, heart, lung diseases, stomach diseases, bathing diseases, tuberculosis, cancer, kidney etc.

Third lesson – study of mental diseases, mania, epilepsy, epilepsy, mental retardation, different types of psychotic diseases, possible time of origin of

different diseases, Mahadasha, time of birth, lunar horoscope, pratyantar dasha, prana dasha and subtle dasha. Knowledge, diseases arising in various mahadashas, knowledge of onset period of disease through question period, when disease will occur, knowledge through transit.

Fourth Lesson – Clear description of curable and incurable diseases, patient's age means, Arishta Yoga, Alpayu Yoga, Longevity Yoga, Amitayu Yoga, Nisargayu Yoga, Pind Ayu Yoga etc. Dasha and Antardasha of death, some important facts about the decision of diseases at the time of death, different yogas of death. In how many days the death of diseases will happen. The sum of the patient's health, will the medicine be beneficial or not, when will the patient be cured?

Astrological method of disease removal, planetary therapy method, treatment of diseases by gems, mantra-rituals-planet-worship-havan-donation-recitation of Strotadi | Planet medicinal bath and yantra worship method for disease removal.

Received title - Jyotish Dhanwantari. Study period – 4 months. Education fee – 4500/- only | Apart from this, no other fee is payable. (Use the consultation link at the end of the information) Educational Qualification – Astrology Vidya Visharad level or its equivalent knowledge is necessary.

7. ACHARYA JYOTISH KALANIDHI (A SHORT RESEARCH COURSE ON THE THEORETICAL PRINCIPLES OF SEVEN DEPARTMENTS OF ASTROLOGY)



First Lesson – Secrets of Falit Astrology

Second Lesson – The Art of Making Predictions

Third Lesson – Muhurta Astrology Thoughts

Fourth Lesson – Life Decision

Fifth Lesson – Melapak Thoughts

Sixth Lesson – The Mystery of Graha Dosh Shanti

Seventh Lesson – Transit / Ashtak Varg

Complete Astrology Mode For study, this course has been divided into seven departments and presented. After studying, the student has to write his original explanation on any one text of his choice on the title sent by the institute. Which is a kind of short research? Which should be at least 60 pages? There is no exam in this course. The Astrology Board of the Institute honors you by conferring the title of Acharya Jyotish Kalanidhi after inspecting your short research.

Under the Siddhantik Kalanidhi Acharya course of astrology, on the basis of study, contemplation and practice of astrological sources, this advanced course of astrology has been made for the astrologers, under which the interpretation of the fundamental secrets of the entire departments of astrology has been presented, which Acharya Level Astrology sets the best standards in education and professional astrology.

First Lesson (Secrets of Fruitful Astrology) – Main formulas of Fruitful Astrology, Fruitful Formulas by Ramanujacharya and Parashar, Main Formulas of Horoscope for Female Jatak, Formula of Knowledge about Fruits by Nakshatras, Secrets of Fruits of Shadvarga, Tithi wise, Nakshatra and The rule of result by Yoga Panchang, scientificity of Mahadasha and the principle of result, felt formulas of meshadi ascendants, formulas of special yogas, table of daily experiments.

Second Lesson (Art of forecasting) – Triangle place, Trishaday place, Kendra place, Eighth place, Ascendant house, Money and expenditure place, rules of Faladesh. Bhava Stambh, Bhavastha Graha Sthan, Bhava Hari, Yog Stambh, Bhavesh Stambh, rules of Dash Varga Falit Stambh.

Special fruitful column, transit column, dashaphal column, Sudarshan fruit thinking method, fruit period determination column, fault prevention column, special rules of fruit, Shadvarga thoughts and the art of forecasting.

Third Lesson (Muhurat Astrology Thoughts) –Sutika Snan, Stapaan, Jatikarma, Naamkaran, Dola Rohan, Anna Prashan, Karnavedh, Chudakarma, Aksharambh, Wagdan, Marriage Muhurta, Lagna Purification Planetary Fruit, Bride Entrance, Yatra Muhurta, Chandra

Wash Vichar, Auspicious Episode, Siddha Yoga, Yamghant Yoga , Mass zero date, Akach Yoga, Sarvartha Siddhi Yoga, Anand Adi Yoga, Tyajya Nakshatra, Vishaghati, Bhadra Vichar, Gandant Vichar, Vishkanya Dosh Parihar, Kakdi Vichar, Yogini Vichar, Ghat Chakra, Vaar, Nakshatra Vichar, Choghadiya Muhurta, Rahu Kaal Method to know, Hora Muhurta for accomplishment of all work, house opening and auspicious yoga of building etc.

Fourth Lesson (Ayushya Nirjan) –According to Parashar's opinion, the idea of death, the decision of the deadly place, the decision of the deadly planet, the method to be followed while deciding the deadly planets, the means of increasing the age, the yogas that reduce the age, other deadly planets, the special lethality of Shani, Budhadi of other auspicious planets. System, special rules of Sun and Moon, special rules of Marak dasha.

Death thoughts according to Saravali opinion – differences of age, anshayu means, special rites in lagnayu, pindayu means, nisargayu means, death due to Ashtamast planet, type of death due to other yogas, place of death, in the absence of those yogas, death due to Dreshkarna Reasons for the death of Taurus Dreshkarna. According to Rishi Mantreshwar, the idea of death is – day by day death, day by day disease, day by day poison.

According to Uttarakalamrita death thought – Anshayu knowledge, research of Anshayurday, idea of Lagnayurday. Death thoughts according to Maharishi Jaimini – the idea of Marak Graha, knowledge of death time even in short age, other types of age determination, loss of orbit in this type of age, exception of loss of orbit, reconsideration of Mark dasha, death in eighth to triangle signs, Sun Some special rules to reduce the fatality of the Dasha of the eighth sign from Venus.

Fifth lesson – Melapak Vichar – Marriage Sanskar method, facts to be considered before marriage, special yoga related to marriage, male Jatak thoughts, female Jatak thoughts, thoughts of happiness-sorrow in married life, manglik dosh, knowledge method, bride and groom, Melpak thoughts, Remedies for peace of malefic planets of married life, some experienced tricks.

Sixth Lesson – Graha Dosh: The secret of Shanti – Introduction to negative effects of planets, description of nine planets, their factors, Upashya Dev, and donation, worship and armor for planetary peace, according to ascendant, determination of gems for planets. Tantric law of planetary defect mitigation, Pran Pratishtha, Shodsho treatment worship method, Tantra classical yoga method, method of worshiping various instruments,

chanting mantras for prevention of ill effects, necessary instructions for planetary defect mitigation.

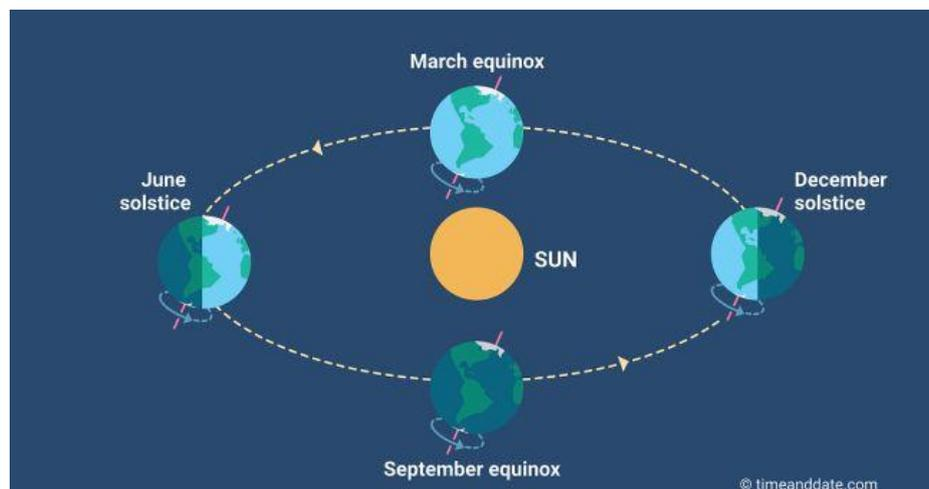
Seventh Lesson – Transit / Ashtaka Varga – Results of planets in different houses from transit consideration, period of special effects of planets, special principles of transit fortune, special consideration of Shani due to transit, transit results according to Jatakabharan, experienced results of travel in transiting planets , transit results from planets at the time of birth, proven results of transiting planets, realized results of transiting planets from planets, transit thoughts from Ashtakavarga.

Received title – Acharya Jyotish Kalanidhi

Study period - 6 months

Tuition fee - Rs.7000. Apart from this, no other kind of fee is payable. Use the consultation link at the end of the information | Educational Qualification – It is necessary to have post graduate level qualification in astrology.

8. MEDNIYA ASTROLOGER (ASTROLOGICAL COURSE OF METEOROLOGY)



It is 100% possible to predict natural outbreaks like rain, precipitation, famine, drought, earthquake, storm, business boom, recession, political upheaval. Shakun Shastra also has a lot of contribution in this. important work done. Which is available to us as heritage? Which has been used since


the Vedic period? The study of all the above subjects has been presented by dividing them into two lessons under the Medniya Jyotishacharya course –

First lesson – Meteorological predictions, principles of rain and wind, symptoms of precipitation and rain, how will be the rain this year? Rainfall from Trinani Chakra, knowledge, knowledge of rain from Rohini Chakra, cloud, pregnancy day, signs of rain possibility, rain possibility from wind signs, knowledge of when it will rain, month-wise symptoms of rain in rainy season, identification of rain clouds , Symptoms of rain loss, determination of rain time, quantity of water in rain, prediction of rain from planetary position, will it rain or not? Air signs, earthquake knowledge, meteor form and disorders, meteor fruit, meteor fruit according to the place of fall, information about state fear, information about fear to permanent citizens, surroundings and their differences, predictions related to the environment, predictions related to rain and agriculture. , Instant rain indicator evening, Rajbhay productive number, knowledge of clouds for rain, auspicious indicator cloud, wind, rain through fear and skill etc.,

Second Lesson – Bullish Bearish Thoughts, Planet wise Bullish Bearish Thoughts, Rule of knowing daily bullish bearishness, Rule of seeing bullish bearishness of different commodities, Fast bearish thought of different food items, Rule of knowing the increase or decrease of stock market, Bullishness by constellations Decline, Karak Nakshatra of fast, political predictions, fast-deceleration of Nakshatras due to planets, knowledge of fast-deceleration from the position of planets in different zodiac signs, idea of fast-deceleration from transiting planets, retrograde planets Thoughts of fast recession from the set thoughts of planets, fast recession thoughts from the fruit of the lunar circle Varshesh Kundli, fast recession thoughts, Sankranti thoughts, dream thoughts, omen thoughts.

Received title – Medaniya Jyotishacharya. Study period - two months. Tuition Fee –4500/- Only | Apart from this, no other fee is payable. (Use the consultation link at the end of the information) Educational Qualification – Knowledge of Jyotish Vidya Visharad level or its equivalent is essential.

9. ASTROLOGY THEORY SHIROMANI
(THEORETICAL COURSE OF MAKING SHADVARGA JANAM KUNDLI
AND VARSH PHAL)



Jyotish Siddhanta Shiromani course in which the study of the mathematical department of astrology has been presented. Under which the study of Vedic mathematics related to planetary zodiac signs is done. This course is completely a course of astrological mathematics, under which the explanation of mathematical principles of astrology, the method of introduction of almanac has been presented in detail in simple language with examples in two lessons –

First lesson – introduction to mathematical principles of astrology, Panchang Introduction |

Second Lesson – Horoscope making, Shadvargiya Kundli making, complete method of making Varshphal.

Study Time – The above Jyotish Siddhanta Shiromani course is divided into two lessons. The study period of the course is 6 months. Charge -7000 Rs. Apart from this, no fee of any kind is payable. Received degree - Jyotish Siddhanta Shiromani Educational Qualification - Jyotish Vidya Visharad level or equivalent knowledge is essential.

10. MASTER OF CEREMONIES (CLASSICAL STUDY OF RITUALS OF SANATANA DHARMA)



Sanatan Dharma is the best style of life. According to Sanatana Dharma, self-righteousness is the great Saparya of Sarvesvara, the Almighty God, that is, worship of Him, who bestows credit (welfare) to human beings. In the Gita, the Lord Himself has said - 'Swakarmana tambhyacharayasiddhi vidanti manavah'. That's why in all the Vedas and scriptures, daily and routine work has been called the ultimate religion and the ultimate duty for human beings.

This course is based on the principle of reincarnation and karma of Indian culture. The main objective of this course is to impart classical knowledge of Hindu religion. The Hindu religion was defiled during their reign by the heretics by creating confusion in the scriptures by buying greedy priests through well-planned conspiracies and intrigues. According to its objectives, the institute is determined to re-authenticate and establish the scientific significance of Hinduism.

This course is presented in four lessons.

First lesson -Daily rituals of the householder, Brahma, from getting up in the auspicious time to sleeping in the night, the entire Vedic work and description of their mantras, Sandhya Vidhi, Kaal and Niyam sub-rules and their mantras, Gayatri Mantra's law, memorandum of conspiracies through pictures, appropriation Mantra and Kavach, use of Tarpan and Achaman, etc., method of worshiping gods and goddesses through fire method, method of worshiping all gods, knowledge of Balivaishyadev (Bhootyagya), daily home, special worship method of gods and goddesses, Shri Mahalakshmi, Shri Mahakali And the Vedic method of worshiping Shiva, the worship method of the eight idols.

Second Lesson – Auspicious thoughts for rituals, Sutika place, Jatakarma, Naamkarma, Annaprashan, Karnavedha, Vidyarambh, Griha Pravesh, Peace work, Shop opening, Business start, Lawsuit filing, Statue making and prestige etc. Contemplation of the result of marriage by Nardi and question, avoidance of exception of Sarvkt, marriage rounds, Var Varan Muhurta, detailed study of marriage Muhurta, idea of Guru Shukrastadi in marriage, Kartari Dosh in marriage, Kunvansh Dosh, twenty one defects of marriage study |

Third Lesson – Critical meaning of rituals used in marriage ceremony, beginning of marriage ceremony, completion of havan and marriage ceremony, instructions for astrological rituals in travel, consideration of useful auspicious times for travel and avoidance of defects, consideration of Nakshatra shool in travel, travel day yoga Due to fruit, travel, thoughts of Vanij, Bhadra, Ghat Karan Drashtadi Sun and Moon, Mercury, Venus, in front of Chandradi etc. thoughts. Yoga in travel, departure decision according to time force and direction, fruitful thoughts of omens and bad omens, detailed study of dream branch, avoidance of bad omens.

Fourth Lesson – Tithi Prashakha, Tithi, Noun Vivek, Nanda, Bhadra, Jya Riktadi Tithi's idea Shunyadi, Mandaditi Tithi's increase, Tithi Vish Ghati Vivek, Diva Muhurta, Ratri Muhurta, Varprashakha, Doshapvad, Yamardha Vichar, Nakshatra Prashakha Dhruv, Char Ugra, Mishra, Thoughts of Kshipra, Mridu, Tiksha, Nakshatra and their nouns, Brihad etc. class, Karmadi Karma etc. class, Sarvatra, Shraddha Yoga, Bhadra Vichar, Shodash Sanskar, Jatkarma, Namkaran, Annaprashan, Chudakaran, Karnavedh, Upnayan etc. Sapindata from step-parents, who should not marry, rules of remarriage, rules of adopting a son, rules of Janmashtami, Rishipanchami, Mahashivratri, Ekadashi, Vratadi, prohibition of Shraddha in solar eclipse, rituals of more months, auspicious time of Sankranti etc. Study |

Received title – Ritualist Visharad. Study period – 4 months. Tuition Fee – 4500 Rs. Mere | Apart from this, no fee is payable. (Use the consultation link at the end of the information) Educational Qualification – Astrology Visharad level or equivalent knowledge is necessary.

11. GEM ASTROLOGER (ADVANCED COURSE IN ASTROLOGICAL SCIENCE OF GEMSTONES)



Ratna Jyotish Visharad is an advanced course in Gemology. Various beliefs are found in relation to gems in astrology and technology. The use of gems has been described in astrology for the mitigation of planetary defects. For astrology, it is an important task to tell the life stone for a person on the basis of the properties of gems and birth chart. Through this course, you can become a skilled connoisseur of gemology and a successful gem astrologer, doctor and examiner. This course is presented in four parts.

First lesson - General introduction of gems, what is a gem, definition, effect of gems, origin of gems, how gems are made, where they are found, structure and size of gems, physical structure of gems and its scientific analysis, properties of gems, religion and their Features, Ayurveda and Gems, Complete introduction to Gems and Planets, Proportional Representation of Planets, Relation with Gems, Metals and Planets, Forms of Planets and their Effects, Factors of Planets, Names of Gems in Sanskrit, English and Farsi, Introduction to Eighty Four Gems , How to reduce gems

Second Lesson – Principles of Gemology, measurement and value determination of gems, formulas for correct identification of gems, gems based on English months, friends and enemies of planets, determination of gems by radix, position of planets in fortune, essential rules of wearing gems, Topic of selection of gems, rules of selection of gems according to ascendant, special rules for women, rules of selection of gems according to birth chart and explanation with examples, astrological principles of using gems and instruments, which gems should be worn, Navaratna ring Method of use of |

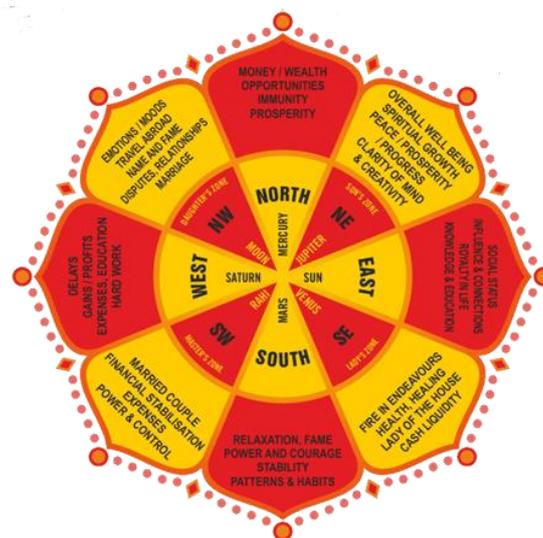
Third Lesson – Gems and medicine, Classification of gems useful in various diseases, Principle of use of colors of gems in medicine, Color therapy and modern science, Disease treatment by sub-gems, Main nine gems Ruby, Pearl, Coral, Emerald, Topaz, Diamond, Sapphire, Onyx Different Vedic and scientific analysis of garlic, their ancient history, purity test, identification of impure gems, properties of their substitutes, side effects, who should wear the above-mentioned Nauratnas, according to zodiac sign, the virtues of these gems, through them Which diseases are treated, different forms of those gems and their identification.

Fourth Lesson – Detailed study of different disease determination and their treatment according to birth chart by the example of horoscope – arthritis, impotence, AIDS, ulcer, dental disease, heart, asthma, anemia, blood cancer, baldness, brain disorder, accidental accident, white spots, Effects of gemstones on diseases like brain tumor, jaundice, cancer, epilepsy, stones, diabetes etc. Prana Pratishtha Vidhan |

Received title – Ratna Jyotish Visharad. Study period – 4 months.

Tuition Fee – Rs.4500 Mere | Apart from this, no fee is payable. (Use the consultation link at the end of the information). Educational Qualification – Astrology Visharad level or equivalent knowledge is essential.

12. VASTU VIDYA VISHARAD (CLASSICAL LEVEL COURSE ON VASTU SCIENCE)



Vastu Vidya Visharad course which is based on Samrangan Sutradhar, Vishwakarma Prakash, Brihat Samhita and modern Vastu theory. Which is presented in the following four lessons.

First Lesson – Role, What is Vastu? Objectives of Vastu, Relationship between Vastu and Dharma, Importance of Panchamahabhutas in Vastu, Cosmic Energy, Brahma Sthan, Active Energies in Vastu, Position of Planets in Vastu, Method of knowing the direction from Disha Gyan Chakra and Vastu Compass, Sattva, Rajas Effects of Tamas energies in Vastu, Ruler of directions and its virtues and religion, Selection and testing of land according to Varna, Signs of auspicious land, Examination of land, Slope of water, Where should be the place of water in the building? Underground water tank / boring, location of water tank on the roof, correct method of sleeping according to Vastu Shastra.

Second Lesson – Land selection method, home construction, effect of magnetic rays, plot direction determination, importance of plot of different directions, directions of building and their position clarification, principles of Vastu at a glance, description of plots with different directions, in building construction Use of stone, favorable directions of different parts of the house, Vastu Shastra and building construction plan, construction plan of planetary groups, effect of directions, Sun principle in building construction, Rhadaris and main doors, imbalanced lines, Vastuprakranam.

Third Lesson – Interior construction in the building, bedroom, kitchen, tube well, toilet, position of different rooms in the building, internal arrangement of the building according to Vastu principle, description of houses facing east road, west road, north road, south road, idol Prestige, Useful direction for you, Case study of different types of buildings according to Vastu, Importance and power of colors in Vastu, Explanation and check list of construction of internal parts of the house, One room house, Row house, Apartment, Dining Room, kitchen, drawing room, bedroom, children's bedroom, guest room, bathroom, lighting, decoration of walls, roof of the building, basement, importance of lawn, details of commercial premises and their various parts, furniture and Installation of appliances, house warming, forbidden period in house warming, favorable time for house warming, age of house, eighth purification in house warming.

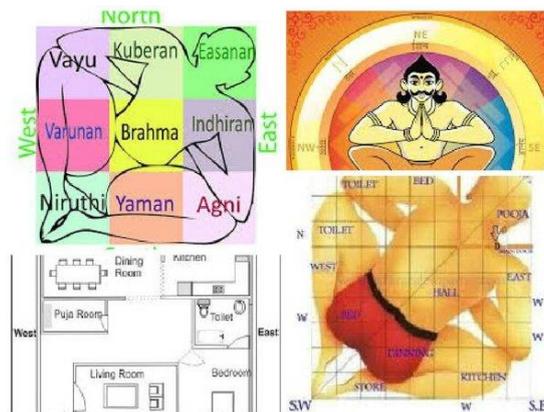
Fourth Lesson –Vastu and Astrology, Vastu defect removal without vandalism, Vastu solution for a house built against Vastu, Agnihotra for defect solution, Important case study of Vastu, Important things, Prasnottri related to Vastu, Shame on inauspicious spirits and negative energies, Ancient Hindu scriptures Vaastu theory, Vastu knowledge described in

Narad Samhita, Vastu worship law, Vastu knowledge described in Brihat Samhita, remedies and remedies for Vastu defects, Maruti Yantra, Bhaum Yantra, Kali Yantra, Dikdosh Nashak Yantra, Sarvamangal Vastu Yantra, for a happy life 101 Sutras of Vastu Shastra |

Received title – Vastu Vidya Visharad. Study period – 4 months.

Tuition Fee – Rs.4500 Mere | Apart from this, no fee is payable. (Use the consultation link at the end of the information). Educational Qualification – Early Interest in Astrology | Special – This course is available in Hindi and Gujarati language.}

13. VASTU VIDYA ACHARYA (MASTER'S LEVEL COURSE IN VASTU SHASTRA)



This is a postgraduate level course in Vastu Shastra. In which the study has been presented revealing the deep secrets of modern and ancient principles of Vastu Shastra. Students who have knowledge of Vastu Vidya Visharad level or its equivalent. It will be beneficial for them to take admission in Vastu Acharya. This course has been presented divided into four lessons.

first lesson -Detailed analysis of the relationship between Vastu and Astrology of early Vaastu Shastra, selection of place of residence according to zodiac and statistics, colour, science, result description of different types of Vaastu, what is Vidhi Shool, complete explanation, Bhoomi Poojan And Muhurta, compound walls and gates around the plot, Ashtak Chakra located in Vastu, internal structure and modern arrangement of Vastu, Vastu Shanti and Griha Pravesh Vidhaan.

Second Lesson –Effects of planets on Vastu, Vedhas in Vastu and their types, How to choose a suitable plot from the layout of the land, How to avoid inauspicious Vithi Shool, Types of junction plot, How to do construction work on L and C shaped Vastu And precautions for them, how to make L shaped inauspicious plot auspicious, tree touching Vastu and its effect, Vastu science useful for farming, multi-layered Vastu, mound Vastu, fruit of pit Vastu, cursed Vastu, Obstructed Vastu, auspicious signs of Vastu, should Vastu have a pyramid or not.

Third Lesson –Importance of nature and age of Vastu building and auspicious signs, characteristics of the quality of the plot, description of slope in the plot with picture, knowledge of energy level and magnetic field prevailing in the plot through pictures, pictorial description of types of plots located in angles etc. Description of Vastu Ashtachakra, fruits of buildings located in different angles, views before purchasing open corner plots around the plots located in the angles, pictorial description of forward plots.

Fourth Lesson –Vaastu compositions of Vidisha plots, their study by maps, entrance of main building and their merits and demerits, inclination of plots in different directions, pictorial description, picture of Bhawna Rekha built towards road of different directions, construction of house groups, flat construction by Kalidas Purvkalamrit According to the scriptures, the principles of Vastu, the idea of Varahmihir's Nandyavarta Vastu, Vardhaman Vastu, Swastik Vastu etc. related to Vastu, the construction method of Ekasitapad Vastu and Ekasita Trikona Vastu etc., the heart of Vastu Purush, city Vastu ideas.

Received title – Vastu Vidya Acharya. Study period – 4 months.

Tuition Fee – Rs.5400 Mere | Apart from this, no fee is payable. (Use the consultation link at the end of the information)

Educational Qualification –Knowledge of Astrology Visharad level or equivalent is essential.

14. TANTRA BHUSHAN (CLASSICAL LEVEL COURSE ON TANTRA VIDYA)



Under the Tantra Vidya course, the esoteric elements of Tantra Shastra have been discussed and analyzed, which is based on Lord Dattatreya and Acharya Shankar's Saundarya Lahari Tantrashastra. This has proved to be an authentic course of conscious consciousness for the aspirants interested in Tantra. Under which the following facts are taught.

First Lesson – Yantra, Mantra, Introduction to Tantra, Lipitvatva and Yantra, Mantra, what is it? Shapes of Yantras and other things to know, Yantras in the shape of five elements and their fruits, Why worship planets? Planet donation and its nature, Planets and Gods, Mantra principles for peace of suffering, Blessings Planet peace and color, Remedy with gems, Which gem to wear according to zodiac sign? Remedy of planets, yoga and remedial measures of two planets, worship method in the context of meditation and remedial measures of twelve houses.

Second Lesson –Yantra introduction, Yantra writing method, number instruments, different bases of manufacturing instruments, idea of direction, time etc. in writing instruments, instruments, objects and precautions for writing instruments, parts and rituals of instruments, method of performing Havan, wearing the instrument Vidhi, Vidhi of Pran Pratishtha, Mangal Yantra and worship method, Yantra and worship method of Navagrahas, Vidhi of Shani Yantra.

Third Lesson –Panchdashi Mahayantra Kalpa, Vashikaran, Uchchatan, Mohan attraction, Riddhikar experiment, other uses of Panchdashi Yantra, Chaturvarga, fruit attainment, bondage, salvation and ownership, achievement of all wishes etc., Panchdashi Yantra and method of use, use of written instruments to prove, Different types of Vishank Mahayantra, Kalp

Vriksha Yantra and its uses, 16 types of yantras for different work seekers, Rare, Akshay Siddhprad Yantra and its method, Different types and methods of Akshar Yantra and Aksharank Yantra, Shiva Chaturdash Sutra Yantra and its use and Legislation |

Fourth lesson -Different types of tricks and their rules, Health, Happiness, Prosperity, Job, Business, Marriage, Children, Home-household, Vashikaran, Phantom barrier, Vastu barrier, Other different types of tricks and their rules, Nine planets on the basis of Lal Kitab Ritual tricks, Aries, Taurus, Gemini, Cancer, Leo, Virgo, Libra, Scorpio, Sagittarius, Capricorn, Aquarius, Pisces zodiac signs and different yantra rituals and auspicious use Important information related to Yantra making, debt relief measures, information related to rare tantric objects, important things related to sadhna, how to open bandhi shop, surefire experiments for prosperity.

Received title - Tantra Bhushan. Study period – 4 months.

Tuition fee –4500 Rs. Mere | Apart from this, no fee is payable. (Use the consultation link at the end of the information) Educational Qualification – Equivalent to Intermediate. It is necessary to have the knowledge of Astrology Vidya Visharad.

Special – This course is available in Hindi and Gujarati language.

15. TANTRACHARYA (ACHARYA LEVEL COURSE ON TANTRA VIDYA)



Tantracharya – is a postgraduate level course in Tantra. In this, there is a provision for freedom from physical, physical, divine heat and high level education of both Paravidya and Aparavidya. Tantra Shastra or Agama Shastra is the science of meditation. Whose leading texts are Rudrayamal

Tantra, Dattatreya Tantra and Saundarya Lahari Tantra by Shankaracharya. Students who have the qualification of Tantra Bhushan course or its equivalent. It will be beneficial for them only to take admission in it. Under this course, the education system of the entire departments of Tantra Shastra has been presented in four lessons.

First lesson -What are the initial elements of Tantra Shastra, Yantra, Mantra, Tantra, Introduction, Yantra? Types of yantras and their fruits, method of writing yantras, numbers, composition of yantras, official deity of each number, different basis of yantra construction, idea of direction, time etc. in yantra writing, objects and precautions of yantra writing, parts of yantras and Pancharan, Method of Havan, Tarpan, Marjan and Brahmin Food, Method of holding Yantra, Initial elements of Mantra Sadhana, Shaktiswarup of Varnas and their effects, Meditation, Viniyog, Rishyadinyas, Karanyas, Soul form and potency of Mantras, Inner Consciousness, Asana and its effects. Type Shunyachakra Aadhar Chakra, Muladhar Chakra Swadhishtan Chakra, Surya Chakra, Anahata Chakra, Agnya Chakra.

Second lesson - Main points of Tantric process, need of Tantra Sadhana, experimental form of Tantra, Patal, method, Kavach, Sahastranaam source, consideration before Tantra Sadhana, useful elements in Tantra Sadhana, tools used in Tantric Kriya, Pran Pratishtha, Shodshopachar worship method, Havan method, basic elements of Mantra Sadhana, Ashtanga Yoga, Asana Mudra, Mulbandha, Jalandhar Bandha, Mahabandha, Pranayama, Dharana etc. Samadhi, Conscious Awakening, Activities of Sadhaks, Sandhya Vidhi, Mala Sanskar, Shakti Ritual Chanting.

Third Lesson – Mantra Block, Mantra Siddhi, Deeksha, Bhut Shandhi, Mantra Mahima, God of Mantras, Mantra noun, Mantra use, Mantra distinction, Havan use, Asana use in six activities, Ritual of mantras, Manas chanting, Secrecy of mantra practice, Mantra Sadhna, Knowledge of auspicious time from astrological perspective, Siddhis, Gaur Siddhis, Small Siddhis, Shaktipat, Types of Diksha in Kularnava Tantra, Rituals of Mantras, Dasamahavidya, Rashi Chakra, Akdam Chakra, Parascharan Chakra, Kulakul Chakra, Shaarir Chakra, Nakshatra Chakra , Ashtam Chakra, Debt Rich Chakra, Mass, Paksha, Date Wise, Nakshatra, Yoga Karan, Lagna, Mantra Place, Asana, Mantra Bheda, Defects of Mantras, Kurma Chakra, Parts of Mantra Chanting, Essential Instructions in Pancharan, Tantric Worship Mangal Prasthan, Sri Guru Upasana, Types of Guru Upasana, Guru Yantra and Puja Vidhaan, Guru Paduka Mantra, Chatushishti, Bhairav Namavali, Ashtottara Shat Bhairav Namavali, Batuk Bhairav's Vidhaan, Rudrayamlovat, Shri Swarna Akarshana, Bhairav


Sadhana Strot, Durgasaptashati and its important uses, 160 powers of Charitraya and Sri Yantra Puja, Navarna Mantra, Appang, Yojana, Sardhanav Chandi Path, Shanti Durga etc. Mantra Vidhan of nine Durga, unique use of Indrakshi Durga , Kumari Poojan, Sarvopayog Mantra, Strotadi Collection, Child Kameshwari Experiment, Way to increase intelligence, Maran, Mohan, Stambhan, Hatred, Exaltation, Subjugation, Attraction experiment, Southern Sadhana, Kanak Dhara Yantra experiment, Debt killer, Marriage happiness experiment, Sterility Retirement Yantra, Female Vashikaran, Ghost Obstacle Retirement, Sarvroganashak Yantra, Land Gain Ekal Karya Siddhi Yantra, Balrishtha Nashak Yantra. Shanti Durga etc. Mantra Vidhan of nine Durga, unique use of Indrakshi Durga, Kumari Poojan, Sarvopayog Mantra, Strotadi collection, Santan Kameshwari experiment, way to increase intelligence, Maran, Mohan, Stambhan, Hatred, Uchchatan, Vashikaran, Attraction experiment, Southern Sadhana , Kanak Dhara Yantra experiment, loan killer, conjugal happiness experiment, infertility removal device, female subjugation, ghost barrier removal, universal killer device, land gain single action achievement device, child killer device. Shanti Durga etc. Mantra Vidhan of nine Durga, unique use of Indrakshi Durga, Kumari Poojan, Sarvopayog Mantra, Strotadi collection, Santan Kameshwari experiment, way to increase intelligence, Maran, Mohan, Stambhan, Hatred, Uchchatan, Vashikaran, Attraction experiment, Southern Sadhana , Kanak Dhara Yantra experiment, loan killer, conjugal happiness experiment, infertility removal device, female subjugation, ghost barrier removal, universal killer device, land gain single action achievement device, child killer device. Balrishtha Nashak Yantra | Balrishtha Nashak Yantra |

Received title – Tantracharya. Study period – 4 months.

Tuition Fee – Rs.5400 Mere | Apart from this, no fee is payable. (Use the consultation link at the end of the information)

Educational Qualification – Knowledge of Tantra Bhushan or equivalent is necessary.

16. PALMISTRY (DETAILED COURSE OF PALMISTRY)



This course is a scientific course on palmistry. Which are based on the opinions of Dr. Kiro, Dr. Benham, ancient Hindu oceanography and Western palmistry scholar. Due to which this course became very popular. Under this, the palm line course has been presented to the students of astrology in four lessons with necessary pictures and examples.

First lesson – Role of palmistry, palmistry, palmistry, palmistry, thumb distinction, three parts of thumb, color and shape of hand, color and difference of inclination of fingers, knuckles of fingers, auspicious and inauspicious signs of knuckles and on palm page Hair, nails and their colors, moon stripes on them, shells and color differences, palm and some things related to them, names of planets, their areas, special places, effects and details, mutual relation between auspicious and inauspicious areas and their effects.

Second lesson - palm lines, their introduction, origin of lines and their prevalence, life line, brain line, heart line or love line, sun line, fate line, health line, detailed description of marriage lines, various other small lines on the hand effect |

Third lesson - Hand signs and their introduction, effect of big quadrilateral, small triangle on lines and planetary areas and lines, effect of point, cone and circle on planetary areas and lines, effect of island sign on planetary areas and lines, planet of square or rectangle Effect on fields and lines,

effect of grid on planetary fields and lines, effect of constellation or star sign on planetary fields and lines.

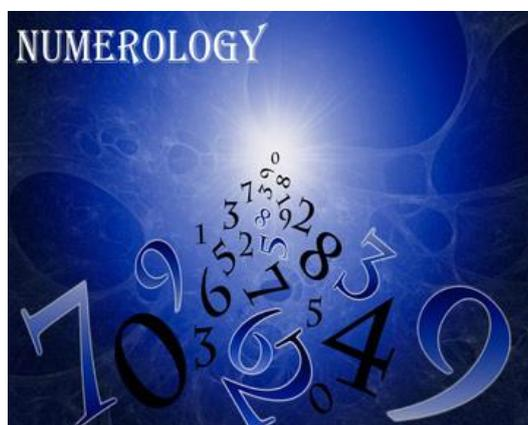
Fourth Lesson –Effects of planets and their forms and parallel lines, effects of transit of Saturn, effects of transit of Sun sign, effects of transit of Mercury sign, effects of transit of Prajapati sign, transit of Venus sign Effects of transit of Rahu-Ketu signs, effects of transit of Indra signs, simple method to get the time of auspicious events, easy method of taking palm picture, some special things for palm introduction, some famous of the world hands of persons.

Received title - palm line specialist. Study period – 4 months.

Tuition Fee – Rs.4500 Mere | Apart from this, no fee is payable. (Use the consultation link at the end of the information)

Educational Qualification – Intermediate level .

17. NUMEROLOGY SPECIALIST (ASTROLOGY COURSE OF NUMEROLOGY)



The soul resides in the human body as a subtle part of the Supreme Soul in the form of a conscious power, which operates the body under the influence of the births of people. There are 5 elements at the root of the universe. Human body is also made of five elements. Due to the coordination of different proportions of those elements, the miraculous wave generated from them affects the human consciousness. which we cannot see. For example, on turning on the radio, TV, the direct experience of those waves becomes visible, similarly the numbers of the date of birth of a person are the

representatives of the nine planets. We directly experience the calculation of numbers through the rules of numerology. Each number has its own history, speed, personality and influence. These numbers are directly related to the planets. Therefore, through numerology we are able to know the condition of every moment of life, year, month, day, hour, minute. This course has been presented in four parts –

First Lesson – Introduction to Numerology, Secrets of Numerology, Evidence of Truthfulness of Numerology, Important Formulas, Easy way to find Radix, Easy way to find Destiny Number, When you do not know your Radix, Zero and its method of calculation, Radix Qualities of each child from 1 to 9 – religion and introduction.

Second Lesson – Relation of Planets and Mulanko, Radical Array, Combined Numeral Array according to the date of birth, Akshar Radical Array, Sun Rashi Number or Monthly Numeral Table, Indicators of numbers, Planets, Days and Gems, Numbers and related body numbers and related colors, What should be the fruitful business of the person born in every month from January to December? Inauspicious business, auspicious direction, inauspicious direction, your friend and enemy numbers, auspicious days, inauspicious days, auspicious dates, remedies and instruments for health and defect prevention.


Third Lesson - When will your fortune rise? How to determine number by birth chart? Wearing gems according to numbers, use of numbers in business, compound numbers, from 10 to 78 and their results, miraculous question knowledge, installation of stolen or destroyed Vastu, how to choose a life partner? According to astrology, Aries, Taurus, Gemini, Cancer, Leo, Virgo, Libra, Scorpio, Sagittarius, Capricorn, Aquarius, Pisces, the results of different radix (education, marriage, wealth, business, health, progress nature) in these twelve ascendants

Fourth Lesson –Subtle destiny number and its importance, result of subtle destiny number and its usefulness, number horoscope composition and its rules, vision relationship in numerology horoscope, yoga in numerology horoscope, prediction of results by numerology, method of prediction, sum of numbers, sum of numbers Methods of knowing the yearly result, methods of knowing the monthly result by numbers, the method of knowing the horoscope or the result of each hour by numbers, the choice of a life partner, marriage match number array, when will the marriage take place? Difficulty or delay in marriage, result of silent question, different methods of question and answer, how will be today, weekly result, important number array of turning points in life, coordination of palmistry and numerology.

Received title – Numerologist Visharad. Study period – 4 months.

Tuition fee –3600 Rs. Mere | Apart from this, no fee is payable. (Use the consultation link at the end of the information) Educational Qualification – Intermediate level.

18. PHYSIOGNOMY (FACE READING MARINE CLASSICAL COURSE)



Samudrik Shastra is such a method by which we can know the nature and character of a man by looking at his body parts, just as by looking at the lines on the hand, the events happening in the past, future and present of the person can be known. In the same way, by looking at the person's facial features, body texture, gestures, expressions, movements and other activities, his nature, character and past and future can be known.

This is the latest presentation of maritime education through correspondence from home. In which the following four lessons have been presented in a very simple way to each of the formulas of physiognomy through pictures.

First lesson -Role of the history of physiognomy, idea of brain shape, effect of large and small size of the head, auspicious month of the head, shape of the head of artists, tilt of the head, result of being depressed or raised, sunrise lines on the head and their results , Skull shape, type of fruit, future

knowledge from hair, hair prediction by astrology, skin and its fruit, mole, spots etc. fruit of auspicious signs, brain capacity and your skin.

Lesson 2 – Effect of lifestyle on facial features, signals received from eyes, eyebrows and personality, different shapes of nose and your behavior. Effects of hair texture, lips texture, description of language and different postures of laughing, results of different teeth textures, knowledge of character traits from chin, ear shape and prediction and genetic influence.

Third Lesson – Prediction of future from the structure of hand, joint of wrist and palm, Manibandh etc., effect of flat hand and fingers on personality, information about person's actions from thumb structure, flexibility and forefinger, nails and nature of person, future knowledge from palm bulges , auspicious results of Suryadi planetary areas, texture of lines on the palm and knowledge of future signs.

Fourth Lesson – Characteristic signs from the texture of the feet, the thumb of the feet, the texture of the soles of the feet and the heel of the feet, knowledge of the characteristics of the person in the way of walking, physical stature – saddle and your behavior, physical appearance and your fortune, Combination of Falit Astrology and Oceanography, method of determining Bhagyodaya Kaal, properties of tall and short persons, prediction of shape and style of placing hands, practical knowledge of knowledge of physical symptoms.


Received degree – Morphology Wizard (Face Reader).

Study period – 4 months .

Tuition Fee – Rs.4500 Mere | Apart from this, no fee is payable. (Use the consultation link at the end of the information)

Educational Qualification – Intermediate level .

19. RESEARCH IN ASTROLOGY (RESEARCH WORK IN ASTROLOGY)



Under this course, under the proposed research work in astrology, students have to present their original explanation on the principles of astrology, which is according to the scriptures and according to the present time, it is being fruitful and which is practical in each experiment. only gives results. Or to present amendments in the ancient principles of astrology according to the present era or to establish new principles, etc.

This research work will be institutional which is not affiliated with any university run by (UGC). This research work will be approved by the Astrology Board of Indian Institute of Vedic Astrology. Every researcher will be honored with the title of Jyotish Ratna Sagar in the presence of astrologers in the All India Astrology Conference. A summary copy of the research (Synopsis) will be distributed among all Indian astrologers present in the conference and their approval and blessings will be given to the research scholar.

Skills required -Under the Research Program in Astrology, only those students will get admission who have studied Astrology equivalent to Acharya level. (Students must have knowledge of the level of Davagya Shree, Jyotish Shiromani etc. course.) Or they must have at least ten years of experience in astrology work.

Under the research program, students can choose their own research topic according to their interest from any department of astrology (Siddhanta, Hora and Samhita) in which they are more inclined or can do research on the topic proposed by the institute. The Institute will present 3 topics for research to the students. Will have to choose any one of them.

Rules and Fees – The total fee of Astrology Research Program is Rs.25,000. is | Which you have to submit for admission in the institute in 2 steps.

First step – You have to fill the application form provided by the organization along with 5000 rupees. to be sent along with the registration fee. After receipt of the fee (Draft in the name of Bhartiya Vedic Astrology Sansthanam Varanasi), the organization will send you the registration certificate and 3 titles for research. You have to choose any one of them or choose the subject according to your inclination. The subject you choose. A summary of that subject has to be written in ten pages and sent to the institute. After receiving the summary, the Astrology Board of the Institute will approve it and give you the approval for the research. For this the organization will nominate an astrologer for your guidance. Who will continue to provide you guidance from time to time. You will be able to get this guidance through phone, letter or internet.

Phase II When you get the acceptance letter from the Astrology Board of the Institute for the research topic. Then you will get Rs.6000. Fee has to be sent to the institute. After receiving the fee, the institution will send you a guide for your related research topic. In which the entire mode of research has been explained by dividing the research programs into a total of ten steps. You have to complete each step according to the guide. After completing each step, you will keep sending it to the organization. Accordingly, the director will provide his cooperation to you, for which no additional fee will have to be paid.

Thus when you will complete your study according to the ten steps of the research guide. Then your dissertation will be completed. When your dissertation is completed, send two photocopies of it to the institution. Out of which the institution will forward one copy to its Astrology Board and the other copy will be sent to another state scholar for approval. When the inspection work on both the copies is completed, then you will be asked some questions by a scholar's committee regarding your dissertation through internet or phone.

After that, you will be honored with a beautiful certificate of Jyotish Ratnasagar title by registering the organization with its seal of approval on your thesis. No other fee is charged for any kind of help like list of necessary books related to research etc.

Duration of Research – Maximum one year.

Note – You will get the cooperation of the astrologer appointed by the institution for dissertation assistance only for one year.

Received degree – Astrology Ratansagar .

Tuition Fee – Rs.25000/- Mere | Apart from this, no fee is payable. (For other detailed information related to fee, see page no. 29) Educational Qualification for Admission – Astrological knowledge of Acharya level.

management organization of the institute

1. Mr. Dr. Purushottam Das Gupta - Founder / Manager

2. Astrologer Ms. Vijay Laxmi Gupta - Director

3. Smt. Dr. Shobha Turke - Vice President

4. Mr. Dr. Jitendra Gupta - Treasurer

5. Mr. Swami Amarendra Arya - Administrator – Publicity

faculty of education

Principal - Astrologer Vijay Laxmi Gupta (Director Sansthan)

Special Advisor - Dr. Purushottam Das Gupta (Founder / Manager)

Sansthan has its own high level astrologer scholar board for academic guidance. Whose honorable members are eminent scholar astrologers from different provinces of the country. Under whose guidance astrology education is imparted through correspondence and regular classes. As per requirement, the help of retired astrologers of the university is also taken. convocation -The students who have passed all the courses conducted by the institute are honored every year by conferring degrees by eminent astrologers and state officials at the convocation ceremony organized by the institute. All the facilities will be given free of cost to the students in the convocation ceremony. Only traveling allowance has to be borne by the students.

MANUAL

1. In relation to the curriculum – the program of education of various departments of astrology is conducted by the institution. Which are approved by the scriptures. Its study is done through correspondence to the students in such a way that they can easily get the knowledge of the related subject sitting at home. Experts working in the institution solve any difficulties in understanding and studying the course immediately by letter, phone or internet. (This service is free of cost.) There is a proper system of

education and degree of research in classical level Acharya level and astrology in the institution.

2. study material -All the necessary study material will be given to each student directly by the institution or its sub-centre. Along with this, you will be given almanac in astrology course, compass in Vastu course, magnifying glass in palmistry course, red sandalwood garland in Tantra course etc. free of cost.

3. Rule of sending fee – At the end of each course conducted by the institution, its full fee has been written.

Which you can send to the institute as per your convenience by the following means –

1. Draft in the name of Bhartiya Vedic Astrology Sansthanam, payable at Varanasi.

2. Fee can be deposited in the following bank account of Bhartiya Vedic Astrology Sansthanam –

In your nearest State Bank of India branch account no. Fee can be deposited in the name of Bhartiya Vedic Jyotish Sansthanam at 33799798049 (clearing charge Rs.50 extra).

Account No. in your nearest I.C.I.I. Fee can be deposited in the name of Indian Institute of Vedic Astrology at 628305018138.

3. Check in favor of Bhartiya Vaidic Jyotish Sansthanam (Bhartiya Vaidic Jyotish Sansthanam) payable at Varanasi (Rs. 50 clearing charges will have to be paid separately if sending the fee by cheque)

4. Fee can be sent through money order to the address of the institute.

5. V.P.P. You can also apply for course material through (Detailed information in this regard can be obtained from the institute by phone.)

6. Cash fee can also be deposited by coming to the institute.

After receiving the fee and application form, all the course material is sent to the students by registered post or courier by the institution. Apart from the fee mentioned in the course, no other fee is charged.

Special - Any kind of fee will be accepted only in the name of Indian Vedic Astrology Institute, Varanasi.

4. For students outside India – Foreign students will have to pay postage charges extra. Specific information regarding the fees of the courses can be obtained by contacting the institution.

5. Admission Rules-To get admission in any course conducted by the institution, by filling the application form available by the institution, along with the fee related to the course, by registered post, courier or by depositing it in person, admission is obtained in the concerned course.

6. Examination method-After the end of the study period of each course, the question paper related to the course will be sent to you by the institution. Whose answer you will write yourself sitting at home. Within one month from the date of receipt of the question paper, the organization has to send the answer to the question paper by registered post. The basis for evaluating and inspecting your answer sheet is your thematic originality and style of explaining the subject. Within one month of receiving the answer sheet, you are honored by sending a certificate related to it. Those who get the highest marks are awarded gold medals by the institution. Your signature is required on each page of the answer sheet. This rule will be applicable to the students of correspondence course.

First Division – The student who passed the first division will get A grade in the mark sheet.

Second Division – Student passing in second division will get B grade.

Unsuccessful student – Unsuccessful student will have to re-examination. For which the examination fee will have to be deposited in the institute. The teachers of the institute will give free training to the student to overcome his subject weakness.

7. Course related fee – The tuition fee of the course is written at the end of each course of the institute. In which registration fee, admission fee, annual magazine fee, examination fee and convocation fee etc. are mandatory fees attached.

8. Essential statutory rules – 1. The jurisdiction of any dispute will be Varanasi (U.P.).

2. The course fee is not refundable once the course has been dispatched.

3. To receive any information from the Institute, an envelope affixed with postal stamp has to be sent. Personal or phone contact time is from 3 to 5 pm. Thursday is a holiday \

Note - Any kind of unconstitutional work in the name of the organization will be considered a punishable offense.

Special note - The institute will be responsible only for the amount deposited in the account of the institute.

The right to decide any kind of constitutional dispute will be under the Varanasi court.

थप जानकारीको लागि यो लिङ्क पछ्याउनुहोस्।
For more information follow this link.



<https://wa.link/vm404s>



<mailto:meditationastro1@gmail.com>